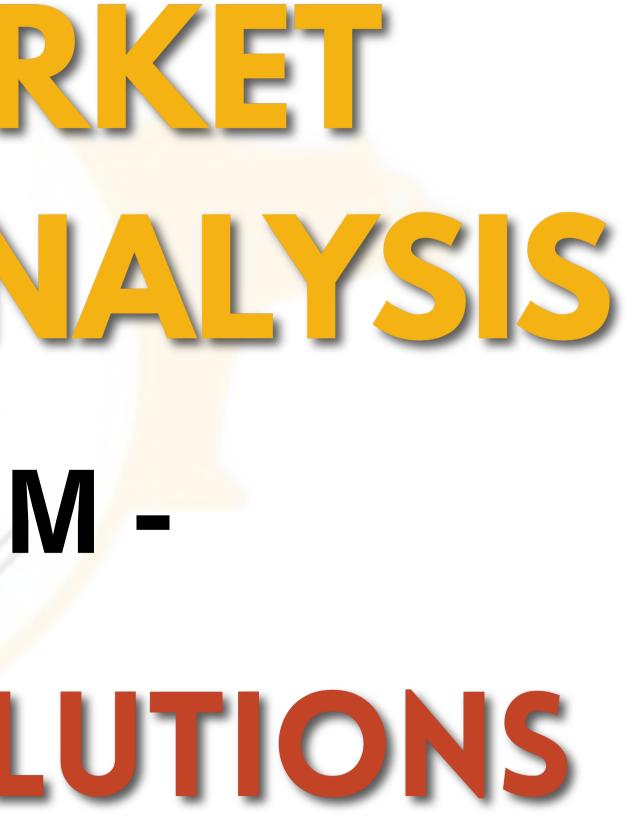
STOCK MARKET TECHNICALANALYSIS CURRICULUM -

RR VICTORY SOLUTIONS



COMPLETE INTRODUCTION TO THE STOCK MARKET

A beginner-friendly guide covering the basics of stocks, market mechanics, trading strategies, risk management, and key investment principles to help you navigate the financial markets with confidence.





1. INTRODUCTION TO TECHNICAL ANALYSIS

- WHAT IS TECHNICAL ANALYSIS?
- DIFFERENCE BETWEEN TECHNICAL & FUNDAMENTAL ANALYSIS
- UNDERSTANDING MARKET PARTICIPANTS (RETAIL **VS. INSTITUTIONAL TRADERS)**
- COMPLETE INTRODUCTION TO THE STOCK MARKET

BASICS OF MARKET TRENDS (UPTREND, **DOWNTREND**, SIDEWAYS)

- UNDERSTANDING TIMEFRAMES (INTRADAY, DAILY, WEEKLY, MONTHLY)
- TYPES OF CHARTS (LINE, BAR, CANDLESTICK)

2. BASICS OF PRICE CHARTS

(HAMMER, SHOOTING STAR, ENGULFING, DOJI) • CONTINUATION PATTERNS (MARUBOZU, SPINNING TOP, THREE WHITE SOLDIERS)

INTRODUCTION TO CANDLESTICK PATTERNS

BULLISH & BEARISH REVERSAL PATTERNS

3. CANDLESTICK PATTERNS & PRICE ACTION

4. SUPPORT & RESISTANCE LEVELS

- IDENTIFYING KEY SUPPORT & RESISTANCE ZONES
- ROLE OF SUPPLY & DEMAND
- TRENDLINES & CHANNELS



5. TECHNICAL INDICATORS & OSCILLATORS

- MOVING AVERAGES (SMA, EMA)
- RELATIVE STRENGTH INDEX (RSI)
- MOVING AVERAGE CONVERGENCE DIVERGENCE (MACD)
- BOLLINGER BANDS
- STOCHASTIC OSCILLATOR

6. CHART PATTERNS & MARKET STRUCTURES

- REVERSAL PATTERNS (HEAD & SHOULDERS, DOUBLE TOP/BOTTOM)
- CONTINUATION PATTERNS (FLAGS, PENNANTS, WEDGES)
- CUP AND HANDLE PATTERN



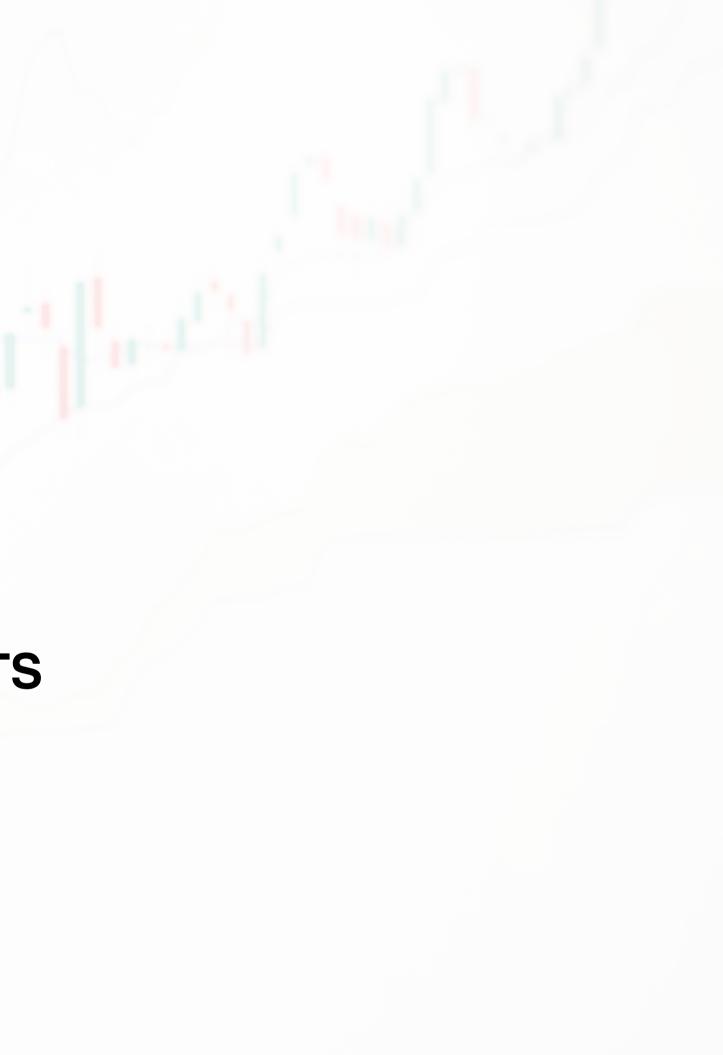
7. VOLUME ANALYSIS

- IMPORTANCE OF VOLUME IN TECHNICAL ANALYSIS
- VOLUME CONFIRMATION WITH PRICE MOVEMENTS
- ACCUMULATION & DISTRIBUTION PATTERNS

IALYSIS MENTS

- USING FIBONACCI FOR ENTRY & EXIT POINTS
- FIBONACCI RETRACEMENT & EXTENSIONS
- TREND STRENGTH & DIRECTION


8. TREND ANALYSIS & FIBONACCI TOOLS





9. ADVANCED INDICATORS & STRATEGIES

- ICHIMOKU CLOUD
- AVERAGE TRUE RANGE (ATR) FOR VOLATILITY
- PARABOLIC SAR
- BOLLINGER BANDS
- MULTI-TIMEFRAME ANALYSIS



- **10. RISK MANAGEMENT & TRADING PSYCHOLOGY**
- POSITION SIZING & RISK-REWARD RATIOS
- IMPORTANCE OF STOP-LOSS & TAKE-PROFIT
- OVERCOMING TRADING BIASES & EMOTIONAL

CONTROL

- BASICS OF BACKTESTING STRATEGIES
 USING PYTHON FOR TECHNICAL ANALYSIS
- INTRODUCTION TO ALGORITHMIC TRADING

11. ALGORITHMIC & QUANTITATIVE ANALYSIS



12. PRACTICAL APPLICATION & STRATEGY DEVELOPMENT

- CREATING A TRADING PLAN
- LIVE MARKET CASE STUDIES
- DEVELOPING PERSONALIZED TRADING STRATEGIES



- PERFORM A TECHNICAL ANALYSIS ON A **STOCK/CRYPTOCURRENCY AND PRESENT TRADE IDEAS BASED ON THE LEARNED CONCEPTS.**
- BACKTEST A CHOSEN TRADING STRATEGY AND **ANALYZE ITS PROFITABILITY.**

This curriculum provides a structured learning path, allowing learners to build their technical analysis skills from the basics to professional-level trading strategies.

CERTIFICATION OF COURSE COMPLETION FROM RR VICTORY SOLUTIONS







All the services along with the strategies provided by the firm are only for learning, illustration & educational purposes only. Consult a SEBI registered Investment Advisor before training or investing in stock market(s) and related financial instrument(s). RR Victory Solutions does not hold any liability for any losses occurred in stock market while using our services. If you are reading the Disclaimer or using the services of RR Victory Solutions you hereby, agree with the information provided in the Disclaimer.